Pelican Network Data Collection Sheet

Phase 1: Customisation

4

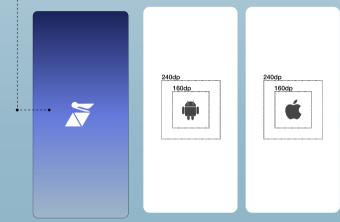
Brand colour palette OR styling sheet: Primary, secondary and background colours (in hex)







• Example of a Splash Screen Logo



Click here for more information on iOs

Click here for more information on Android

Phase 1 continued:

 1. Private Username(s)

 & Password(s)

 2. On each server

 3. Funded

MT4 details:

MT4 server name
 Server URL (domain name)
 Top x3 public IP addresses (include port numbers)
 Manager login with access rights: supervise trades and accountant

MT5 details:

1. MT5 server name

2. Server URL (domain name)

3. Top x3 public IP addresses (include port numbers)

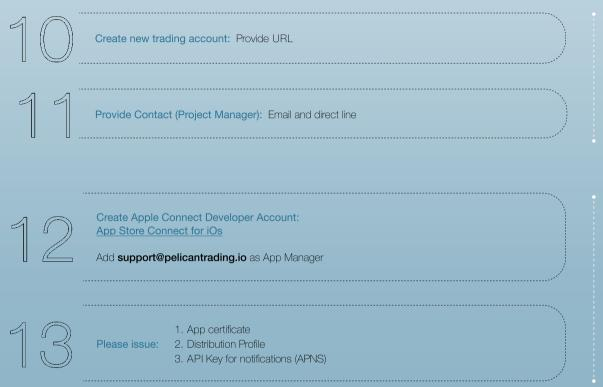
4. Manager login with access rights: supervise trades and accountant

		20.107.155.157	40.69.20.73	20.67.207.72
\mathcal{D}	Whitelist Pelican IP addresses:	20.107.157.24	40.69.20.76	20.107.158.155
		20.107.157.50	40.69.20.97	20.107.154.178
		40.127.209.69	88.98.234.27	143.244.39.168
		40.69.20.122	20.107.153.206	185.220.205.16

Tech Integration

Send all details to: support@pelicantrading.io

Phase 1 continued:



Create Trading Account

Apple

Send all details to: support@pelicantrading.io

Phase 2: App Store Requirements



Send all assets to: support@pelicantrading.io

Android Requirements

Click here for more information on Android

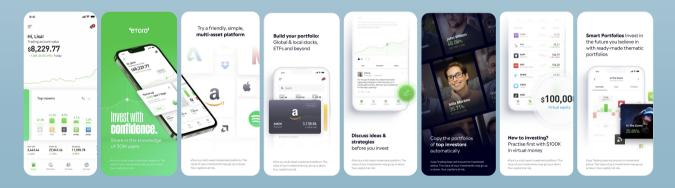
Phase 2: App Store Requirements

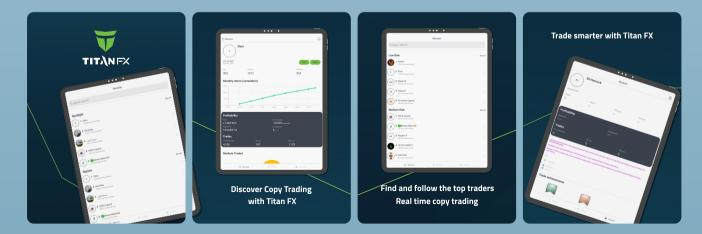


Send all assets to: support@pelicantrading.io

Examples of App Store Screen Designs







Contact +44(0)203 475 4516 www.pelicannetwork.io support@pelicantrading.io